Phytotoxins produced by Pectobacterium atrosepticum impact multiple defense hormone pathways in potato

SCP living technology

Michael Ravensdale, Sonia Humphris, Hui Liu, Sean Conner, Paul Birch and Ian Toth SCRI, Invergowrie, Dundee DD2 5DA.



The potato pathogen *Pectobacterium atrosepticum* (*Pba*) causes disease through the prolific production of a wide variety of plant cell wall degrading enzymes (PCWDEs) regulated by the quorum sensing (QS) regulatory system. Through sequencing and annotation of the complete genome of *Pba* strain SCRI1043 (Pba1043), a new virulence factor has been identified.

This factor is similar to the phytotoxin coronatine that has been well characterized in *Pseudomonas syringae*, where it appears to suppress host resistance during the infection process. *Pba* strains containing mutations within the phytotoxin biosynthetic genes (*cfl* and *cfa*) have been isolated and assayed for virulence on Estima potato

stems. Gene expression studies have determined the transcriptional profiles of these genes throughout the course of tuber infection. LC/MS analysis has identified the phytotoxins isolated from the supernatant of *Pba* cell cultures. Microarray and qPCR analysis have revealed that these phytotoxins impact multiple defense pathways in potato.

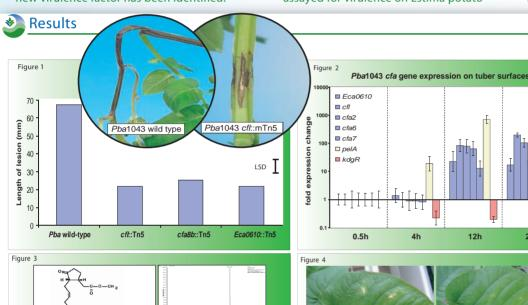


Figure 1. *Pba* strains with mutations in the *cfl/cfa* cluster are significantly reduced in virulence on Estima potato stems

Figure 2. cfl/cfa genes are expressed during the late stages of infection in a QS dependent manner

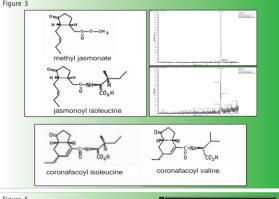
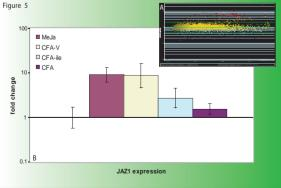




Figure 3. LC/MS identifies CFA-Valine and CFA-Isoleucine, both of which are molecular mimics of jasmonyl-amides, in *Pba* culture supernatants

Figure 4. Purified CFA-V and CFA-Ile cause chlorosis and necrosis on potato leaves



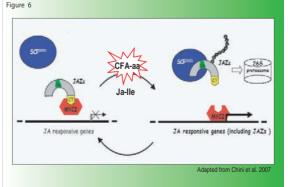


Figure 5. Microarray (A) and qPCR (B) analysis reveals that CFA-amides impacts multiple hormone pathways in potato, specifically JAZ1

Figure 6. A model of a how CFA-amides can up-regulate JA signaling via JAZ1 interactions



Conclusions

CFA-amides are important virulence factors in *Pba*

cfa biosynthetic genes are significantly up-regulated during the later stages of tuber infection, are QS dependent and are influenced by pectin catabolism

The two main coronafacoyl conjugates produced by Pba1043 are CFA-valine and CFA- isoleucine; these compounds are structurally analogous to jasmonyl amide conjugates and induce JA signaling in potato